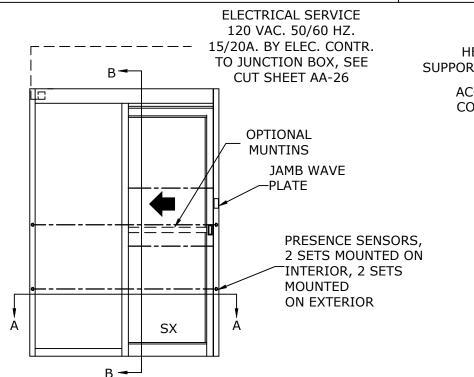
# ASSA ABLOY

ASSA ABLOY ENTRANCE SYSTEMS 1900 AIRPORT ROAD MONROE, NC 28110 PHONE: 1-866-237-2687 SPECDESK.NA.ENTRANCE@ASSAABLOY.COM

## ASSA ABLOY VERSAMAX TOUCHLESS ICU

SURFACE APPLIED FULL BREAKOUT NARROW STILE SINGLE SLIDE DOOR SYSTEM



LH SLIDE SHOWN (RH SLIDE OPPOSITE)

**BREAKOUT SIDE** 

SCALE - 1:30

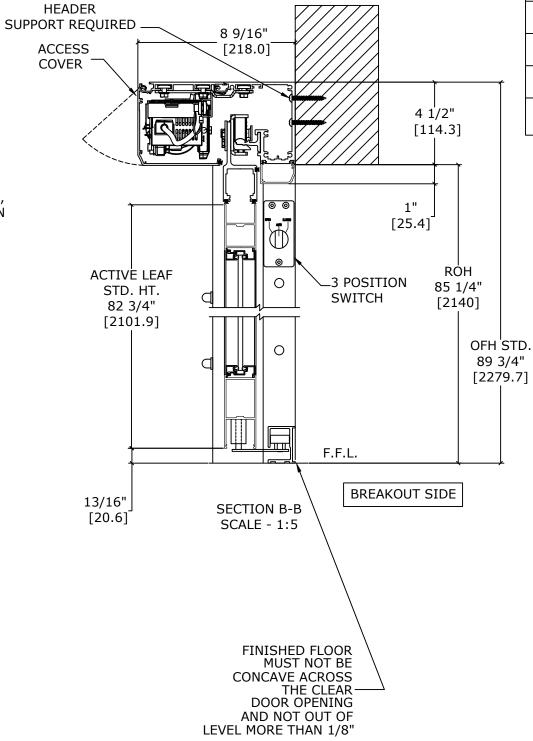
# NOTES:

STANDARD PACKAGE CONSISTS OF:

- STANDARD FINISH:
  - CLASS 1, .018MM, CLEAR- AA-M12C22A41
- NARROW STILE RAILS
- 1/4" GLASS STOPS AND BLOCKS
- POSITIVE LATCHING, SEE SHEET AA-1 FOR DETAILS
- NURSE ASSIST MAGNETIC CATCHES
- JAMB/FILLER TUBE MOUNTED PRESENCE SENSORS
- JAMB WAVE PLATES, SEE SHEET AA-18 FOR DETAILS
- 3 POSITION SWITCH (OPEN, AUTO, CLOSED)

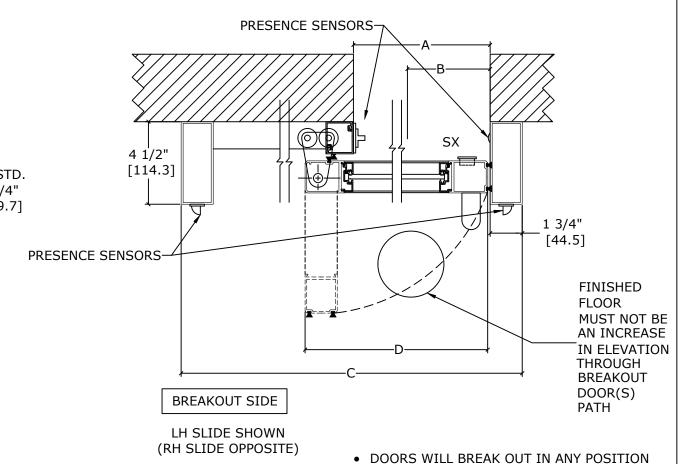
#### **OPTIONS AVAILABLE:**

- SPECIAL FINISHES
- PACKAGE WILL ACCEPT UP TO 1 1/4" [31.8]
  INSULATED GLASS, SEE SHEET AA-13 FOR DETAILS
- 7" & 10" BOTTOM RAILS, SEE SHEET AA-14 FOR DETAILS
- MUNTINS, SEE SHEET AA-14 FOR DETAILS
- SEE SHEET OS-2 FOR ALL OTHER OPTIONS.



### DIMENSIONS FOR 1/4" [6.4] GLASS

MODEL NO.	ROUGH OPENING WIDTH (A)	CLEAR DOOR OPENING WIDTH (B)	OVERALL FRAME WIDTH (C)	ACTIVE LEAF WIDTH (D)
VMSA1T-3	36"	32 3/8"	78 1/8"	38 1/2"
	[914.4]	[822.3]	[1984.4]	[977.9]
VMSA1T-3-6	42"	38 3/8"	90 1/8"	44 1/2"
	[1066.8]	[974.7]	[2289.2]	[1130.3]
VMSA1T-4	48"	44 3/8"	102 1/8"	50 1/2
	[1219.2]	[1127.1]	[2594]	[1282.7]
KEY:		A- 3 5/8" A- [92.1]	2A+ 6 1/8" 2A+ [155.6]	A+ 2.5" A+[63.5]



SECTION A-A

SCALE - 1:5

REFER TO RELEVANT [LOCAL, STATE, NATIONAL, OR AHJ] BUILDING CODE FOR MIN DOOR HEIGHT & MIN/MAX WIDTH ALLOWABLE FOR EGRESS REQUIREMENT IN CONJUNCTION WITH TABLE.

_ _ _ _								
ASSA ABLOY					<del>-</del>			